

INTRODUCING OUR NEW 400 PLATE CAPACITY ANAEROBIC
CHAMBER WITH A CAPACITIVE 10.1" TOUCHSCREEN
CONTROLLER AND INNER CHAMBER HEPA FILTRATION SYSTEM













BACTRONS CREATE AN ENVIRONMENT WITH AN ABSENCE OF OXYGEN WHICH IS OBLIGATE, AND STRICT FOR YOUR ANAEROBIC ORGANISMS

Our new redesigned Bactron400HP anaerobic chamber with a spacious new 19.8 cu. ft. workspace and new inner workstation incubator allow the new BACTRON400HP to deliver more capacity without compromising the compact design for any research lab space. Researchers will have total authority over their work area with plentiful bench space and a sizable 10.1" color capacitive touchscreen controller. The instrument results are displayed on the large, easy-to-read LCD screen that can function with or without gloves. Onscreen symbols inform the user of real-time functions of working modes, alarms, and anaerobic status. Also, our engineers have upgraded the unit's inner chamber with a sizable HEPA filtration ecosystem that effectively ensures micro-particle arrest in most applications. Our BACTRON Anaerobic Chambers have an airtight construction of stainless steel and rigid acrylic glass for unobstructed vision and integrity. The chamber handcuffs form a comfortable seal around the operator's arms that enables complete manipulation of plates and specimens inside the working chamber forming a work user-friendly in most applications. When sitting undisturbed and unopened at a steady state, the BACTRON Anaerobic Chamber typically rests oxygen-free and anaerobic. Our Anaerobic Chambers meet EN61010, UL61010, and Can/CSA61010 standards.

BACTRON400HP Anaerobic Chamber Features:

- NEW HEPA filtration provides continuous treatment of workspace and incubator to ISO Class 3 standards.
- NEW O₂ sensor for the most accurate anaerobic performance.
- NEW Relative Humidity (RH) sensor for the incubator.
- NEW Hinged Front Flange for easy loading of lab devices, supplies, and appliances; provides full access to all areas of the chamber and incubator for cleaning.
- Standard KF40 Expansion Port for cable passthrough
- NEW 10.1 inch (26cm) Hi-Res multi-color touch screen control:
 - Users can display up to 4 simultaneous data or performance readings.
 - Complete data logging for multiple performance levels with SD card.
 - · Password protected security settings.

- LED internal chamber adjustable brightness illumination, ENERGY EFFICIENCY
- User-programmable Airlock for up to 9 purge cycles.
- Low Gas Supply Alarm audible and visual notification via the control panel when the AMG gas supply is low.
- Auto-Sleeve Cycle no more guesswork or operator variation; automated ultra-efficient sleeve cycles with one press of the foot switch.
- Integrated Internal Regulators ensure consistent and reproducible gas delivery to all chamber processes plus protecting all the internal components from incorrect cylinder settings.
- User Adjustable Airlock Cycling customize your airlock cycle to fit your time and budget allowing operator customization.
- Auto-Commissioning Cycle the single-button auto-commissioning cycle automatically creates an anaerobic atmosphere in 6 hours; press the button and walk away while the chamber becomes anaerobic.







CEACTEON 400HP



HIGH PERFORMANCE ANAEROBIC CHAMBER

SHELDON MANUFACTURING,INC

Applications:

- Clinical Microbiology
- Microbiome Studies
- Susceptibility Assays
- Fermentation and Spoilage Studies
- Food Microbiology
- Bio-Energy Research
- Environmental Microbiology
- Anaerobic Bacteriology



BACTRON 400HP & HP-2 BAA400HP22 & 22-E	
Exterior Dimensions (w x d x h)	64.0 x 32.4 x 32.6 in 1625.6 x 822.96 x 32.6 mm
Workspace Chamber Dimensions (w x d x h)	43.4 x 28.0 x 30.0 in 1102.36 x 711.2 x 762 mm
Workspace Chamber Volume	19.8 cu. ft 560L
Airlock (w x d x diagonal)	16 x 10 x 11.5 in 406.4 x 254 x 292.1 mm
Airlock Volume	0.9 cu. ft 26 L
Incubator Dimensions (w x d x h)	23.6 x 8.6 x 21.9 in 599.44 x 218.44 x 556.26 mm
Incubator Volume	1.6 cu. ft. 45.3 L
Unit Weight	335 lb
Incubator Performance	
Temperature Range	Ambient + 5°C to 70°C

(+/-) 0.2°C @ 37°C

400 Plates

216 Plates



https://www.sheldonmanufacturing.com



sales@sheldonmfg.com



Manufactured in Cornelius, Oregon USA



Temperature Uniformity

Incubator Capacity

Airlock Capacity





ADVANCED

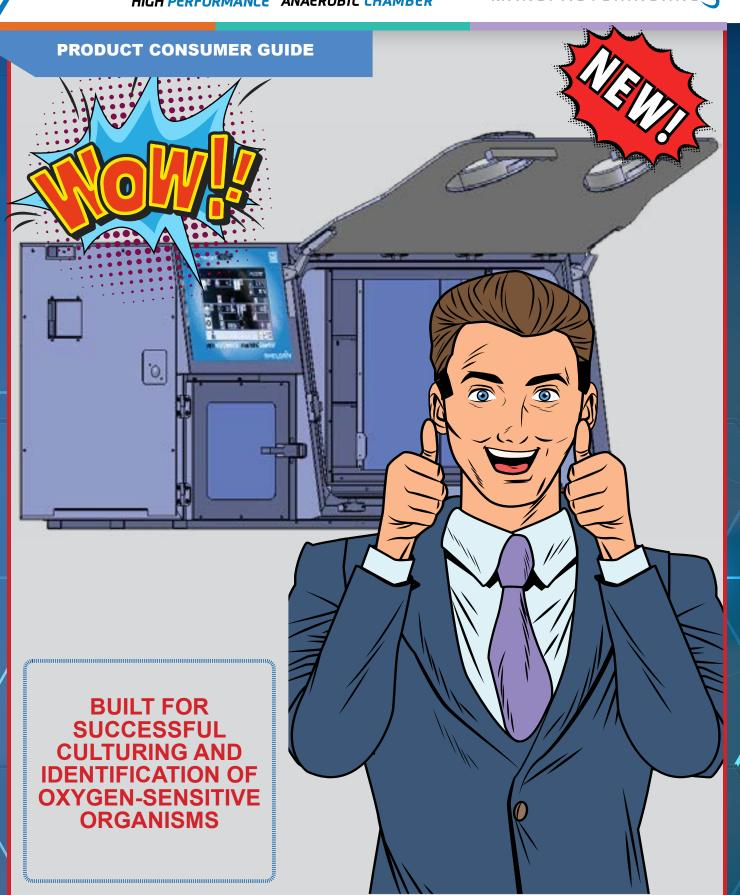
ANAEROBIC CHAMBERS SERIES WITH HEPA FILTRATION SYSTEM!



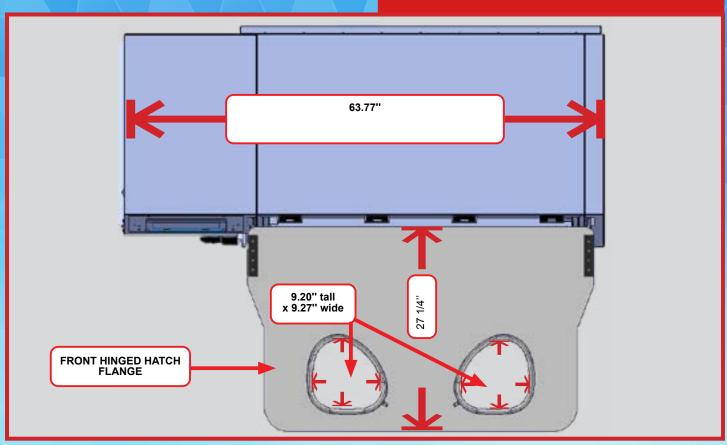






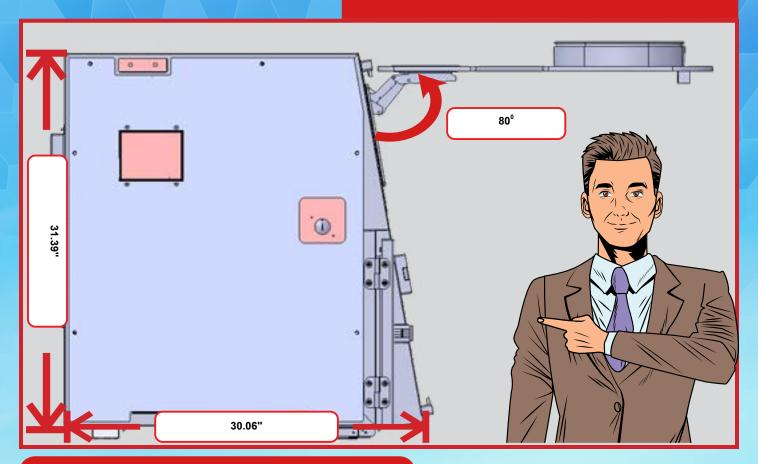


TOP VIEW EXTERIOR VIEW

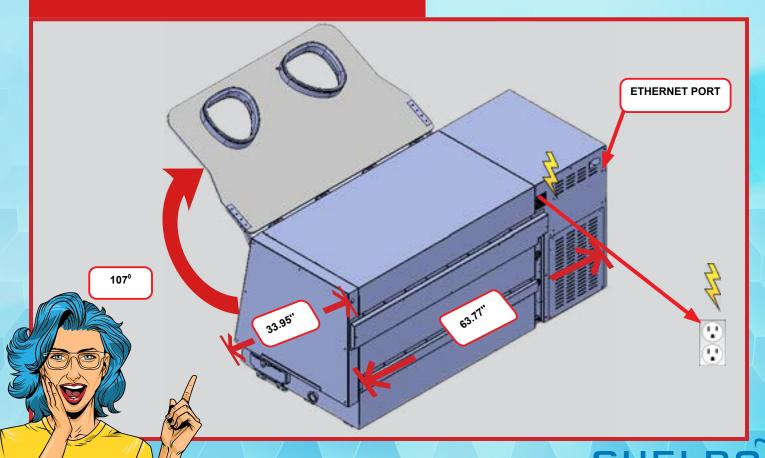


RIGHT SIDE EXTERIOR VIEW 2 3/8" 53.95" SINGLE PLATE EXTERNAL 9" ENTRY DOOR

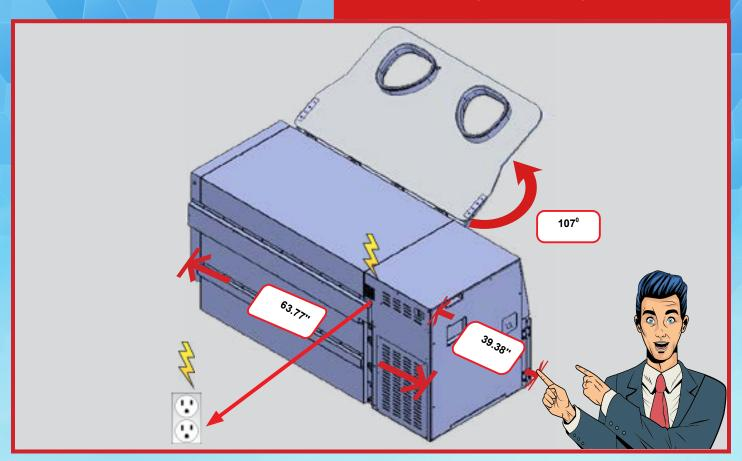
LEFTSIDE EXTERIOR VIEW



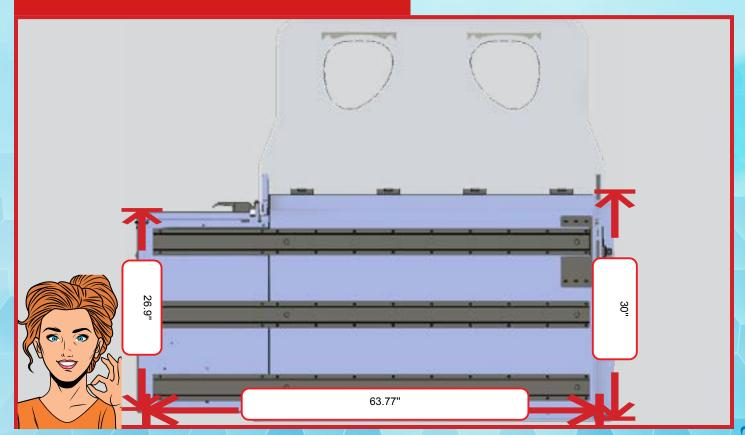
BACK LEFT TO RIGHT EXTERIOR VIEW



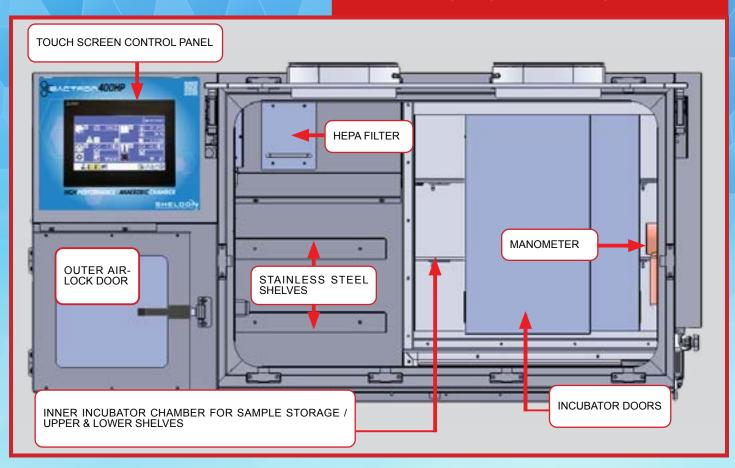
TOP VIEW EXTERIOR



UNDERSIDE/BOTTOM- EXTERIOR VIEW



TOP FRONT VIEW EXTERIOR



RIGHT SIDE EXTERIOR VIEW

